MARKET WRAP



Losers (PKR)

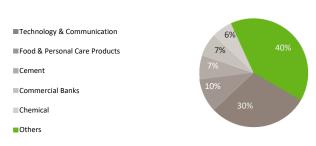
KSE-100 Index		KSE-All Index		KSE-30 Index		KMI-30 Index		KMI-All Index	
175 mn	▲ 0.02%	364 mn	▲ 0.10%	65 mn	▲ 0.09%	67 mn	▼ -0.21%	241 mn	▼ -0.21%
51,185.28	8.15	34,039.83	34.00	17,553.35	16.26	86,673.20	-181.89	24,939.92	-51.81

Volume Leaders ('000)

Market Summary

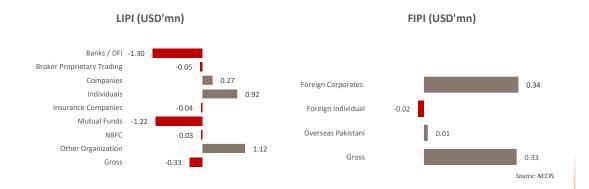
The stock market on Thursday opened on a positive note. However, later on, it lost the impetus and managed to close flat as investors awaited the central bank's policy rate decision and October's inflation data. The Benchmark KSE-100 index made an intra-day high and low at 51,520.68 (344 points) and 51,140.64 (-36 points) respectively while closed at 51,185.28 by gaining 8 points. PKR in today's interbank depreciated by Rs0.21 against USD and closed at Rs280.09. The value of shares traded during the day was Rs 10.928 billion. Market capitalization stood at around Rs7.451 trillion. Overall, trading volumes for the day decreased to 364 million shares compared with Wednesday's tally of 427 million. WTL was the volume leader with 57.5 million shares, losing Rs0.02 to close at Rs1.36. It was followed by BOP with 46.2 million shares, gaining Rs0.47 to close at Rs4.83, and KEL with 20.8 million shares, losing Rs0.01 to close at Rs3.23.

Overall Sector Turnover (%)



HIFA 57,471 SBL TSMF TRSM -0.15 KEL 20.802 **FPRM** PINL HGFA HIFA 13,251 BPL 11,200 DCL **UCAPM** CYAN 1.00 AIRLINKXD LEUL SFLXD 7.394 0.47 OGDCXD BOP MACTER ASC 7,034 BAPLDEF OML 6,686 ZTL FTSMXD CNERGY STCL UBDL Source: PSX

Gainers (PKR)



Abbasi and Company (Private) Limited

Source: PSX

PORTFOLIO INVESTMENTS (SECTOR WISE)



(USD' mn)

		Cement	Banks	Fertilizer	Food	E&P	ОМС	Power	Tech	Textile	Others	Gross
	Banks / DFI	0.18	-0.58	0.04	-	0.18	-0.02	0.01	-0.32	0.01	-0.80	-1.30
	Broker Proprietary Trading	0.03	-0.05	-0.01	0.02	0.01	0.07	0.00	-0.14	0.05	-0.03	-0.05
	Companies	0.00	-0.15	0.04	0.03	-0.14	0.02	0.08	0.35	0.00	0.04	0.27
LIPI	Individuals	-0.25	-0.39	0.01	0.01	0.27	-0.11	0.12	0.44	-0.09	0.90	0.92
Portfolio	Insurance Companies	-0.09	0.12	0.00	-	-0.12	0.00	-0.01	-0.03	-	0.08	-0.04
	Mutual Funds	-0.02	-0.17	-0.03	-0.03	-0.48	-0.03	-0.18	-0.25	0.01	-0.04	-1.22
	NBFC	-	0.00	-	-0.00	0.00	-0.00	-0.00	0.00	0.00	-0.03	-0.03
	Other Organization	-0.00	1.15	-0.05	-0.01	-0.04	-0.00	0.02	0.01	-0.00	0.05	1.12
	LIPI Total	-0.15	-0.08	-0.00	0.01	-0.32	-0.07	0.05	0.07	-0.01	0.17	-0.33

(USD' mn)

			Cement	Banks	Fertilizer	Food	E&P	ОМС	Power	Tech	Textile	Others	Gross
FIPI Portfolio		Foreign Corporates	0.08	0.15	-0.01	-	0.17	-0.03	-	-0.02	-	0.00	0.34
		Foreign Individual	-	-	-	-	-	-	-	-0.02	-	-	-0.02
	101110110	Overseas Pakistani	0.07	-0.07	0.01	-0.01	0.15	0.10	-0.05	-0.03	0.01	-0.17	0.01
		Total	0.15	0.08	0.00	-0.01	0.32	0.07	-0.05	-0.07	0.01	-0.17	0.33

Source: NCCPL

Abbasi and Company (Private) Limited

INSIDER TRANSACTIONS



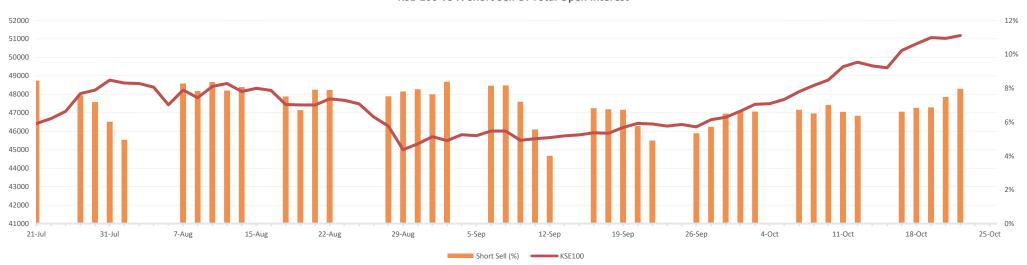
Sr. No.	Transaction Date	Symbol	Insider Name	Designation	Buy	Sell	Avg. Rate	Net Shares	Net Value
1	25/Oct/23	IBFL	Ibrahim Holdings (Pvt.) Limited	Substantial Shareholder	10,000	-	260.00	10,000	2,600,000
2	25/Oct/23	PKGI	Ali Shahzad	Substantial Shareholder	30,000	-	5.63	30,000	169,375

Abbasi and Company (Private) Limited

FUTURES OPEN INTEREST



KSE-100 VS % Short Sell Of Total Open Interest



Wednesday, October 25, 2023

Top 10 Short Sold Scrips	Short Sell Volume ('000)	% Of Open Interest	% Of Free Float	Last Day Short Sell Vol. ('000)	Change (%)
NCPL-OCT	1,383	90.96%	0.63%	1,389	0.4% ▼
PSMC-OCT	378	49.05%	1.73%	417	9.3% ▼
ATRL-OCTB	850	48.42%	1.99%	1,174	27.6% ▼
TREET-OCT	707	44.71%	0.88%	687	2.9% ▲
GHNI-OCT	230	40.78%	1.80%	261	11.7% ▼
DCL-OCT	234	37.36%	0.19%	104	124.5% ▲
BAFL-OCTB	200	36.83%	0.03%	175	14.3% ▲
PIOC-OCT	353	33.16%	0.31%	476	25.7% ▼
NRL-OCT	502	33.08%	1.92%	552	9.0% ▼
AGHA-OCT	244	31.61%	0.10%	255	4.3% ▼

Source: DPS

Abbasi and Company (Private) Limited

DISCLAIMER

This report has been prepared by Abbasi & Company (Private) Limited and is provided for information purposes only. Under no circumstances, this is to be used or considered as an offer to sell or solicitation of any offer to buy. While reasonable care has been taken to ensure that the information contained therein is not untrue or misleading at the time of publication, we make no representation as to its accuracy or completeness and it should not be relied upon as such. From time to time, Abbasi & Company (Private) Limited and or any of its officers or directors may, as permitted by applicable laws, have a position, or otherwise be interested in any transaction, in any securities directly or indirectly subject of this report. This report is provided only for the information of professional advisers who are expected to make their own investment decisions without undue reliance on this report. Investments in capital markets are subject to market risk and Abbasi & Company (Private) Limited accepts no responsibility whatsoever for any direct or indirect or indirect or sepon arising from any use of this report or its contents. In particular, the report takes no account of the investment objectives, financial situation, and needs of investors, who should seek further professional advice or rely upon their own judgment and account of the investment objectives, financial situation, and needs of investors, who should seek further professional advice or rely upon their own judgment and account of the investment objectives, financial situation, and needs of investors, who should seek further professional advice or rely upon their own judgment and account of the investment object or rely upon their own judgment and account of the investment object or rely upon their own judgment and account of the investment object or rely upon their own judgment and account of the investment object or rely upon their own judgment and account of the investment object or rely upon their own judgment and account of their report accounts of in

VALIDITY OF THE PUBLICATION OR REPORT

The information may be subject to change without notice, its accuracy is not guaranteed, it may be incomplete or condensed and it may not contain all material information concerning the company, jurisdiction or financial instruments referred to in this report. The valuations, opinions, estimates, forecasts, ratings or risk assessments herein constitutes a judgment as of the date of this report and were based upon several estimates and assumptions and are inherently subject to significant uncertainties and contingencies. It can be expected that one or more of the estimates on which the valuations, opinions, estimates, forecasts, ratings or risk assessments were based will not materialize or will vary significantly from actual results. Therefore, the inclusion of the valuations, opinions, estimates, forecasts, ratings or risk assessments described herein is not to be relied upon as a representation and/or warranty by Abbasi & Company (Private) Limited and/or its other associated and affiliated companies, that:

- I. Such valuations, opinions, estimates, forecasts, ratings or risk assessments or their underlying assumptions will be achieved, and
- II. There is any assurance that future results or events will be consistent with any such valuations, opinions, estimates, forecasts, ratings or risk assessments stated therein

DEFINITION OF TERMS

TP	Target Price	DDM	Dividend Discount Model	FCF	Free Cash Flows
FCFE	Free Cash Flows to Equity	FCFF	Free Cash Flows to Firm	DCF	Discounted Cash Flows
PE	Price to Earnings Ratio	PB	Price to Book Ratio	BVPS	Book Value Per Share
EPS	Earnings Per Share	DPS	Dividend Per Share	ROE	Return of Equity
ROA	Return on Assets	SOTP	Sum of the Parts	JPB	Justified Price to Book

Ratings are updated to account for any development impacting the economy/sector/company, changes in analysts' assumptions or a combination of these factors.

VALUATION METHODOLOGY

To arrive at our Target Price, Abbasi & Company (Private) Limited uses different valuation methods which include:

- I. Discounted Cash Flow Model
- II. Dividend Discount Model
- III. Relative Valuation Model
- IV. Sum of Parts Valuation

PREPARED BY

Haroon Abdul Razzaq Phone: (+92) 42 38302028

Ext: 116

Email: haroon@abbasiandcompany.com

RESEARCH DEPARTMENT

6 - Shadman, Lahore Phone: (+92) 42 38302028; Ext: 116, 117 Email: research@abbasiandcompany.com

web: www.abbasiandcompany.com

HEAD OFFICE

6 - Shadman, Lahore Phone: (+92) 42 38302028

Email: support@abbasiandcompany.com web: www.abbasiandcompany.com